# **EASYSTOP**

Automatic length stop faster, more comfortable and more precise







# EasyStop DimterLine

# - an incredibly accurate tape measure

A tape measure has always been known for being a simple and accurate tool for taking measurements in any situation.

The automatic length stop EasyStop is no exception. It can be used in combination with virtually any machine on which cutting, drilling or milling takes place. The automatic length stop EasyStop provides faster, more comfortable, and more precise processing.



# Configuration

#### **Automatic length stop**

#### EasyStop DimterLine

Automatic length stop can be simply integrated to virtually any machine on which cutting, drilling or milling takes place. The machining position is achieved automatically after simple input and acknowledgment on the user interface. Once the target position is reached, the drive stops the positioning stop and the necessary machining operation can take place. Absolute position of the positioning stop is actively monitored by the software and extreme loads are compensated by the integrated intelligent drive control.



#### **Technical specification**

Positioning speed	60	m/min
Repeatability	+/- 0.1	mm
Holding force	max. 1,650	N

Direction of material flow	from right to left	from left to right
EasyStop 3.45 DimterLine - with max. traveling distance 3,450 mm / total length 4,130 mm	0	0
EasyStop 5.45 DimterLine - with max. traveling distance 5,450 mm / total length 6,130 mm	0	0
EasyStop 7.25 DimterLine - with max. traveling distance 7,250 mm / total length 7,930 mm	0	0


#### **Position stop**

Serves as a length stop and can be folded out of the way if necessary. Simple calibration process allows for the highest possible accuracy in any application.

#### **Technical specification**

Stop width	50	mm
Stop height	100	mm

Position stop	•
Position stop	•



#### Control

#### **OptiCom Assist**

The OptiCom Assist controller serves as the "brains" of the EasyStop. The intuitive system requires minimal training and the clear and easy to use interface guarantees efficient operation regardless of operator experience. It comes with its own stand.

#### 1 Operation mode - Manual operation

The operator enters a desired length directly on the interface. The system then immediately moves the stop to the correct position.

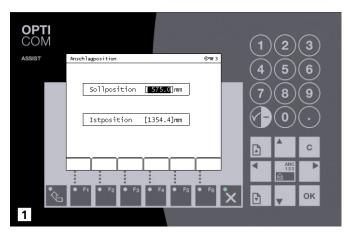
#### 2 Operation mode - List operation

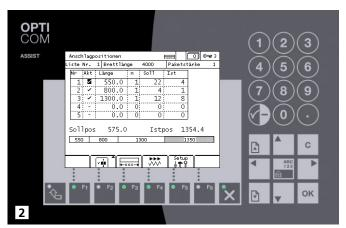
Allows the user to create and save 10 lists with 20 lengths each, directly on the operating unit. The workpiece preview shows the operator the status of the positioning stop.

Useful features, such as the consideration of multiple lengths, required and actual number of pieces, and editing of individual workpieces or workpiece packages can be activated if necessary.



OptiCom Assist	•	





#### **Electronics**

A separate junction box at the base of the operator interface makes it convenient to install the system. In a few simple steps the length stop is connected to the controller and power supply, and is ready for immediate use.

**Technical specification** 

Electric connected load	max. 1.0	kW
Supply line	2.5	mm²
Power fuses	10	А



Frequency	50 Hz	60 Hz
Connection of the 1-phase supply line	0	0

## Options

#### Roller table

For easy, comfortable aligning of the workpiece against the length stop. Recommended for the installation of the automatic length stop.

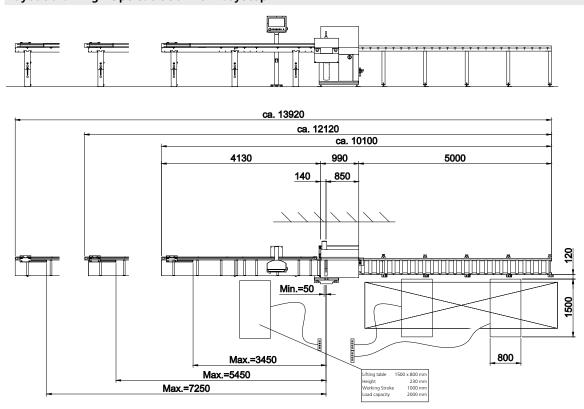
**Technical specification** 

Length	see chart	
Width (table width = usable width)		
• Standard version	406	mm
Wide version	706	mm
Working height	800 - 1,020	mm
Load	max. 80	kg/lm
Roller diameter		
Standard version	60	mm
• Wide version	80	mm
Roller	non-driven	
	galvanized	

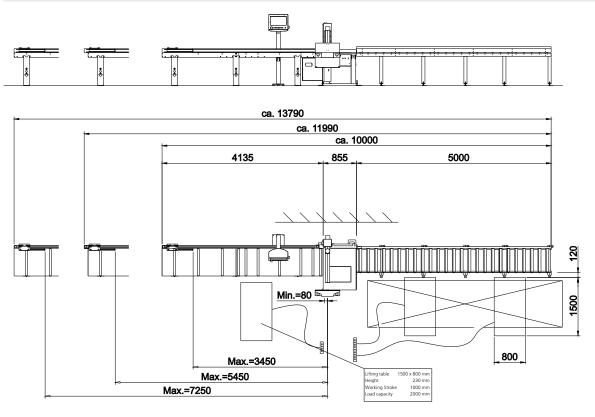


Usable width	<b>406 mm</b> (suitable for C50)	<b>706 mm</b> (suitable for C700)
Adequate for EasyStop 3.45 Dimter Line - total length 4.130 mm	0	0
Adequate for EasyStop 5.45 Dimter Line - total length 6.130 mm	0	0
Adequate for EasyStop 7.25 Dimter Line - total length 7.930 mm	0	0

### Layout drawing - OptiCut C 50 with EasyStop



### Layout drawing - OptiCut C 700 with EasyStop



## **EASYSTOP**



### **Product Unit Cutting / Gluing**

WEINIG DIMTER GMBH & CO. KG Rudolf-Diesel-Str. 14–16 89257 Illertissen Germany

Phone +49 73 03 / 15-0
Fax +49 73 03 / 15-1 99
info-cutting@weinig.com
www.weinig.com